


# Sponsor Guide



Scan to login to your Sponsor Dashboard

# 100% Online / Sell Anytime, Anywhere!

Write **Group ID** Below:

Sponsor **Password** Below:

**Group ID** & **Password** will be provided by your sales representative

Login at: www.supportmyfundraiser.org/sponsor/

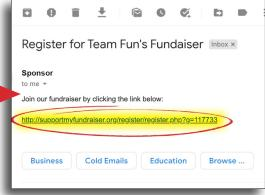
#### **GETTING STARTED**

- 1 Go to: www.supportmyfundraiser.org/sponsor/
- 2 Login to your Sponsor Dashboard with provided Group ID and Password
- Invite Sellers to join your fundraiser:

A: Text or email registration link to Sellers







Sign-Up Link from Sponsor

#### **B:** Distribute Fundraising Packets



**Fundraising Envelope** 



**Cover Letter** 



Brochure



**Prizes** (when applicable)

If you have any questions contact your sales representative

#### 3 WAYS CUSTOMERS CAN ORDER





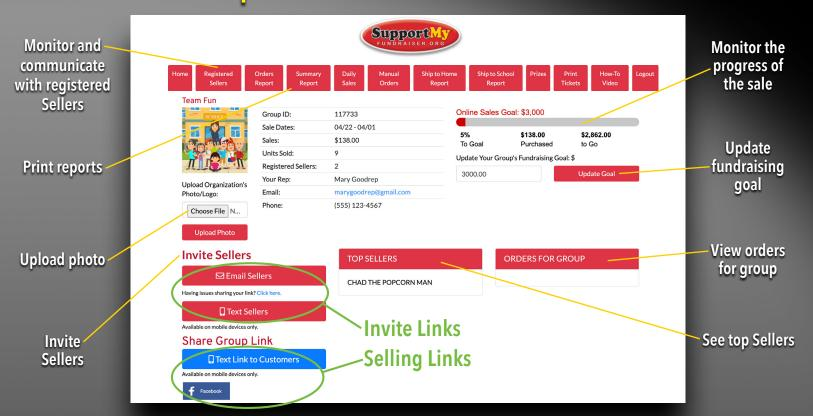


Computer

**QR** Code

Text

# What a Sponsor Dashboard looks like

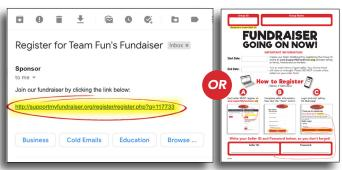


# Dashboard Tabs



#### **SELLER OVERVIEW**

- Sellers visit www.supportmyfundraiser.org to create a Seller ID using the provided registration link or by following the instructions on the cover letter
- 2 Sellers receive a confirmation email with their Seller ID and a link to their Seller Dashboard (Save this email for future reference)



To Send a Text Message using the SMS share tab, you must be logged in to

the seller dashboard from your phone

Registration Link from Sponsor

Cover Letter with Sign-Up Instructions



Confirmation Email

- Two ways to sell
  - 1. Sellers share their online store link with customers through their Seller Dashboard by Email, Text and Social Media (see below)
  - 2. Sellers present the "SupportMyFundraiser" brochure if applicable (Customers follow "How To Order" directions on the inside cover)



### What a Seller Dashboard looks like

